

Draft Retrospective Review of 2015 Integrated Resources Plan

Integrated Resources Plan Special Committee Item 6a
December 15, 2020

Purpose of Draft Retrospective

- Review planning assumptions in 2015 IRP Update and compare to recent observations
 - Presentation to IRP Committee in June 2020
- Examine planning assumptions in context of other recent studies
- Offer lessons learned
- Seek member agency and Board input

RP Committee Item 6a Slide 2 December 15, 2020

2015 IRP Goals in Two Main Areas

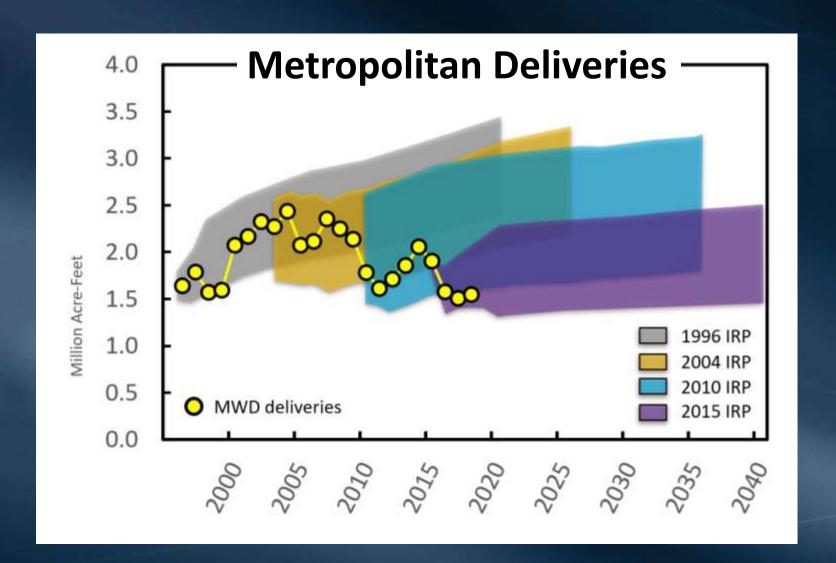
- Reducing demand for imported deliveries
 - Conservation targets
 - Local supply targets
- Improving availability of imported supplies
 - State Water Project targets
 - Colorado River Aqueduct targets

RP Committee Item 6a Slide 3 December 15, 2020

Five Years of Changing Conditions

- 2015 IRP Update compiled while California experienced once-per-millennium drought
 - Statewide emergency declarations
 - Mandatory urban conservation
 - Depleted storage
 - Large initiatives to change water use behavior
- Swing from extreme drought to record runoff
- Regulatory actions on constituents of emerging concern in groundwater

2015 IRP Updated Forecasts



Total Retail Demand

2015 IRP Forecast vs. Actual



^{*} Adjusted for hydrologic conditions

RP Committee December 15, 2020

What Drives the Gap in Conserved Water?

- Conserved Water estimates include
 - Active (incentivized)
 - Code-based (plumbing, building, MWELO)
 - Price-effect
 - Pre-1990
- Other behavioral effect or watering restrictions not accounted for in model
- Metropolitan actively pursues behavioral change

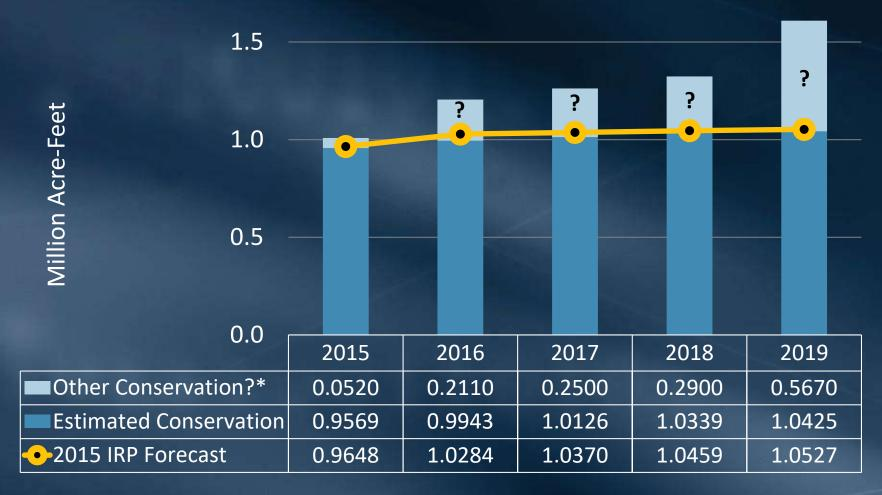
Metropolitan Actions Help Drive Water Use Behavior

- Turf removal program
 - Active savings from converted lawns
 - Halo effect of non-incentivized conversions
 - Study showed 132 conversions for every 100 incentivized projects
- 365 Save Water Every Day campaign
 - Radio, digital advertising, 1,500 billboards
 - 1 billion impressions on social media in FY 2018-2019

IRP Committee Item 6a Slide 8 December 15, 202

Conserved Water Estimate

2015 IRP Forecast vs. Actual

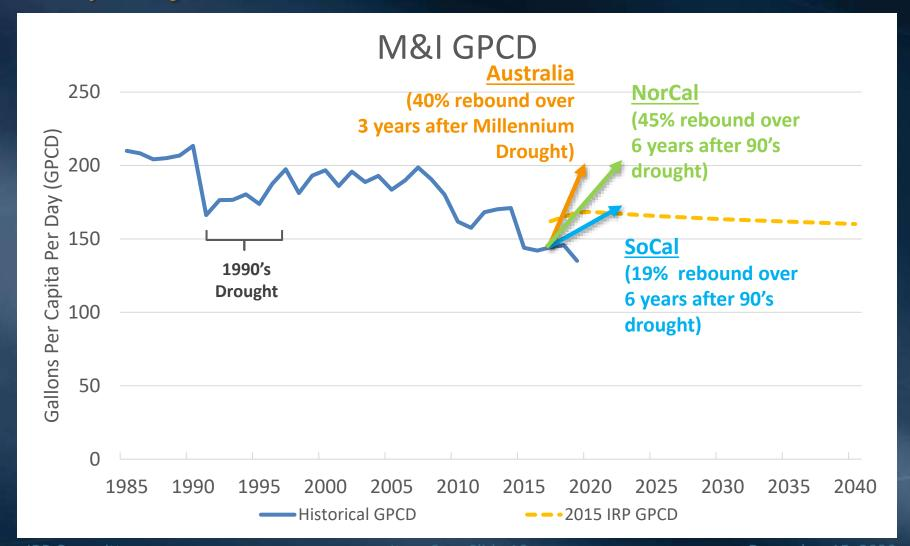


^{*}Other conservation calculated using difference in actual and forecast per-capita use

IRP Committee December 15, 2020

Retrospective Report

Analysis of Rebound



IRP Committee Stem 6a Slide 10 December 15, 2020

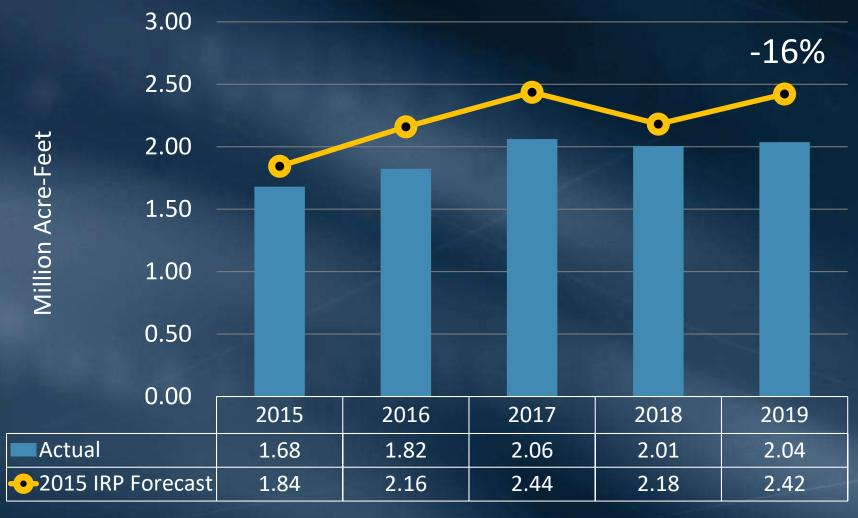
New Studies Focus on Widespread Water-Use Declines

- Studies followed 2015 IRP Update
 - Focus on behavioral factors and "drought saliency"
- Studies express uncertainty about rebound
 - "Even though it may be easy for a community to cut back on water use during drought, it is also easy for them to return to high pre-drought water demand simply by returning to old habits in the absence of effective social and institutional interventions" (Gonzales and Ajami, 2017)

IRP Committee Item 6a Slide 11 December 15, 2020

Total Local Supply

2015 IRP Forecast vs. Actual



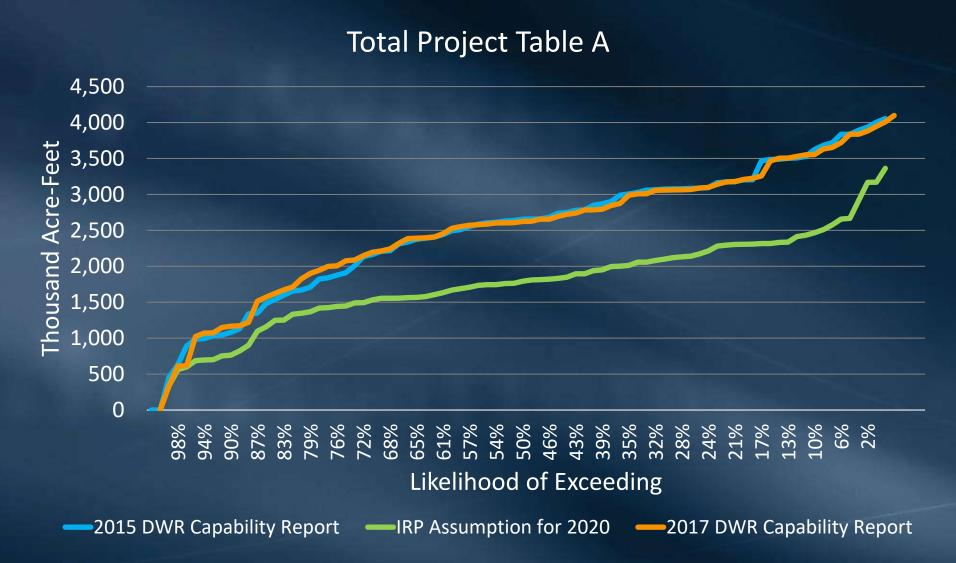
^{*} Adjusted for hydrologic conditions

RP Committee Item 6a Slide 12 December 15, 2020

Metropolitan Actions Help Support Local Supplies

- Since adoption of 2015 IRP Update, Metropolitan Board approved 16 Local Resource Program projects with combined yield of 88,172 AF/year
- Metropolitan Board increased LRP production target goal in Oct. 2018 to 170,000 AF/year
- Four LRP applications under review with a total yield of 43,500 AF/year

State Water Project Reliability



State Water Project Supply

Capability Report vs. Actual



RP Committee Item 6a Slide 15 December 15, 2020

Colorado River Aqueduct Supply

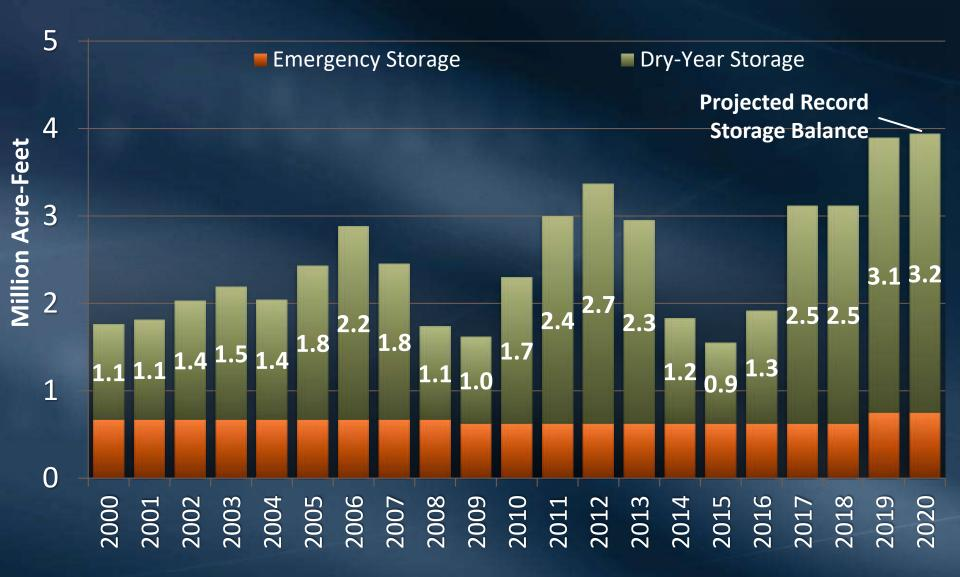
2015 IRP Forecast vs. Actuals



IRP Committee

Projected Metropolitan Storage Balances

End of Year Balances



IRP Committee

Lessons Learned

- Severe drought and behavioral change persistently suppressed per-capita water demand
- Regional investments helped local supplies hold steady
- Prior investments accelerated recovery from severe drought
- Risks remain and scenario planning offers useful tool to examine risks

Summary

- Metropolitan's near-term reliability is high; long-term outlook remains less certain
- Goals since 2015 IRP Update met or exceeded
 - Colorado River
 - State Water Project (Delta conveyance benefits are delayed)
 - Conservation

RP Committee Item 6a Slide 19 December 15, 2020

Summary (cont.)

- Local supply production has increased, but remains below target
 - More than offset by successes in other areas

RP Committee Item 6a Slide 20 December 15, 2020

Next Steps

- Receive comments from Board and Member Agencies on retrospective report
 - Comments requested by December 29, 2020
- Incorporate changes into final version to be filed with Board

RP Committee Item 6a Slide 21 December 15, 2020

